

email: info@riverside-furniture.com

HEPBURN Dining Room Assembly Instructions

Warning:

- Be sure to check all packing material carefully for small parts, which may have come loose inside the carton during shipment.
- To prevent possible scratches and damage, this furniture must be assembled on a soft surface such as a blanket or carpet.

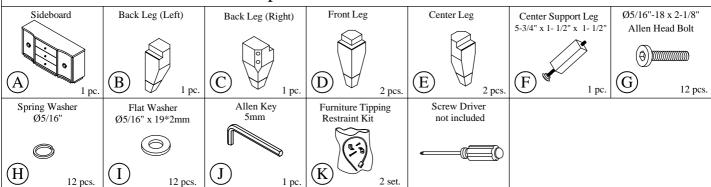
Important Use Information: We recommend using coasters, placemats and trivets when placing hot or cold containers on this item. It is also recommended to quickly cleanup any spills to minimize exposure to moisture. Doing so will prolong the life and look of the item for many years.

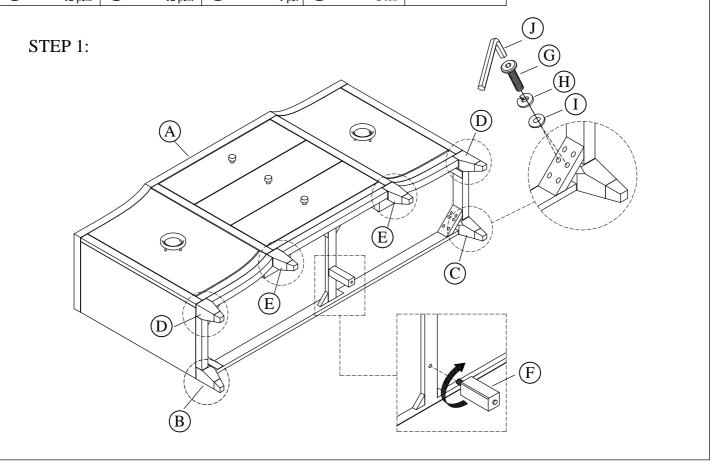
Made in Viet Nam



82555 Sideboard

Components and Hardware List





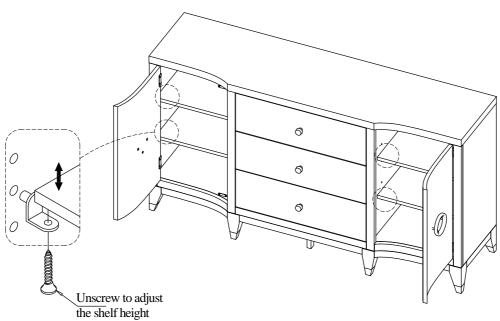


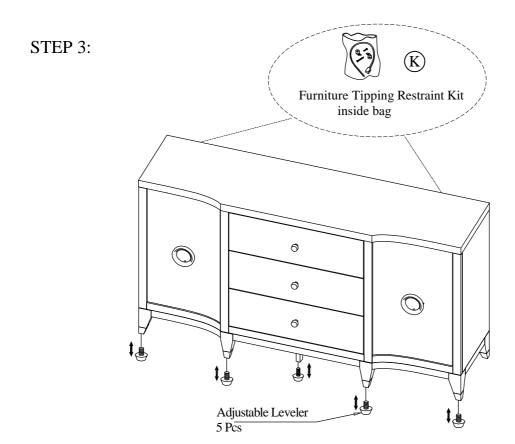
HEPBURN
Dining Room
Assembly Instructions

Made in Viet Nam

82555 Sideboard

STEP 2:





For product and personal safety, two Furniture Tipping Restraint kits have been included with this unit which can help to minimize the risk of the unit accidentally tipping forward, if used and properly installed per the kit manufacturer's instructions.